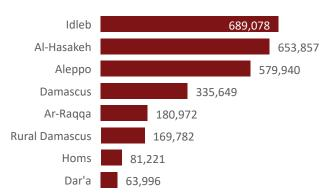


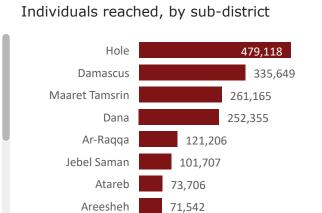
Whole of Syria Shelter and NFI Sectors Responses 2021 Humanitarian use only

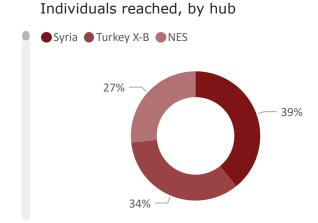
Shelter and NFI Responses Overview
As of August 2021

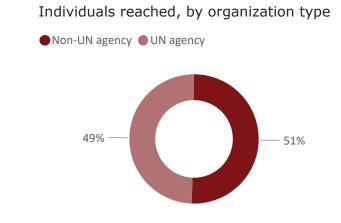
Sector Hub Organization type Community Governorate District Sub-district NES NFI Shelter Syria Turkey X-B Non-UN agency **UN** agency ΑII ΑII All ΑII

Individuals reached, by governorate









Individuals and HH reached (Core and seasonal NFI reach may include non-unique individuals)

865,919

Shelter (Ind)

2,519,287 648,871

Core NFI (Ind)

Total HH reached

1,542,831

101,717

Winter NFI (Ind)

Total FHH reached

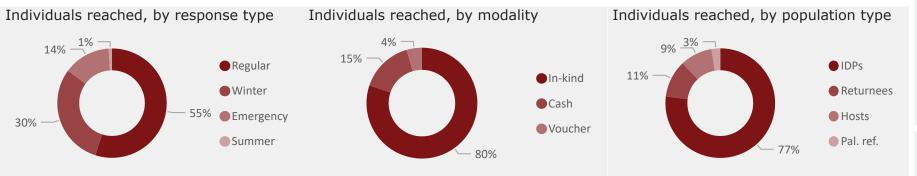
50,217

36,508

Summer NFI (Ind) Total PWD reached

Individuals reached, by activity and month

Activity	January	February	March	April	May	June	July	August
1.1 Core and essential NFIs	192,079	347,657	446,285	525,404	280,056	250,524	253,272	224,010
1.2 Seasonal and supplementary NFIs	616,853	422,495	311,507	132,761	40,500	122,934	38,888	42,943
1.2 Seasonal shelter assistance						36		
1.3 Emergency shelter	66,257	42,177	160,598	46,664	12,963	97,736	162,441	41,311
1.4 Collective centres and transitional shelters	6,109	13,986	1,967	1,782	2,938	3,333	6,093	17,730
2.1 Sustainably repair/rehabilitate housing	62,763	73,024	9,989	6,408	3,835	2,095	2,978	20,742



Reporting month

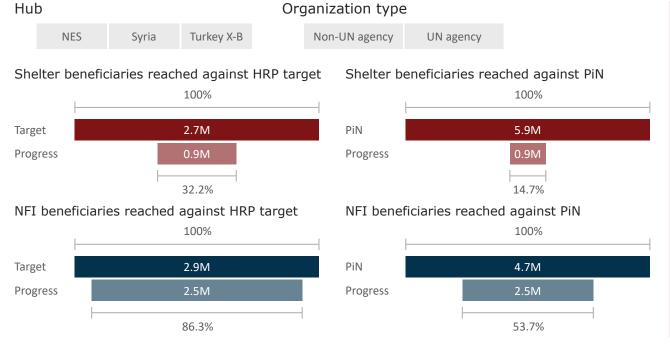
Month	Download
January	<u>ල</u>
February	<u>ම</u>
March	<u>ම</u>
April	<u>ල</u>
May	<u>ල</u>
June	ල
July	<u>ම</u>
August	<u>ල</u>

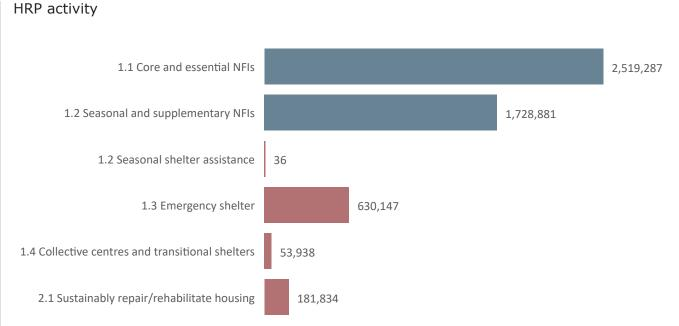
Last updated
22 September 2021

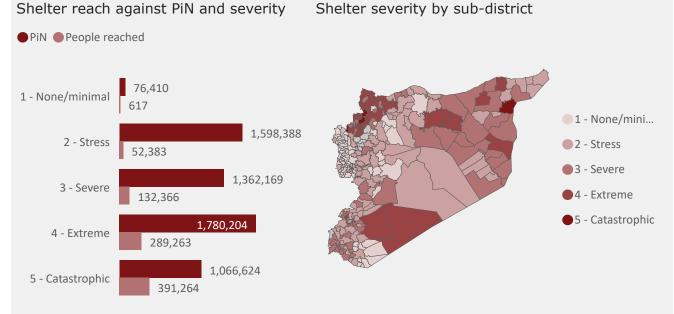
Whole of Syria Shelter and NFI Sectors Responses 2021

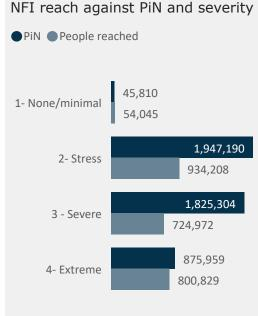
HRP 2021 Progress
As of August 2021

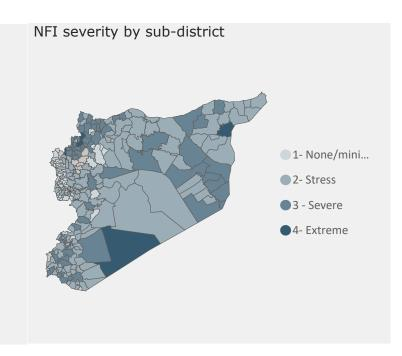
Humanitarian use only









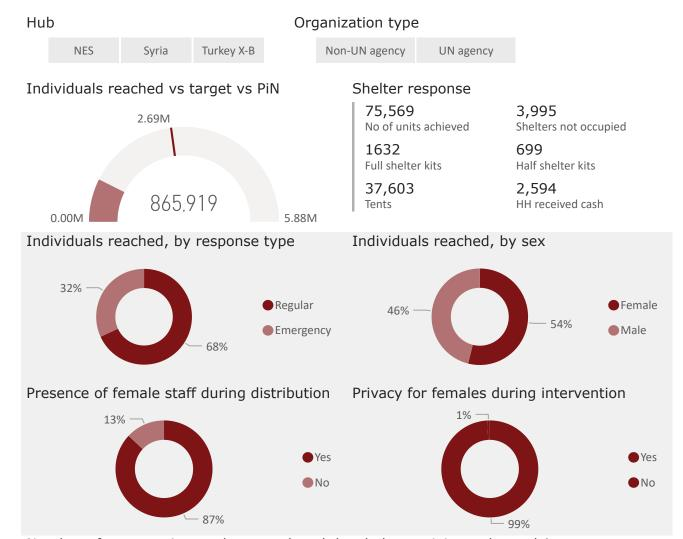




Whole of Syria Shelter and NFI Sectors Responses 2021

Shelter and NFI Response Overview
As of August 2021

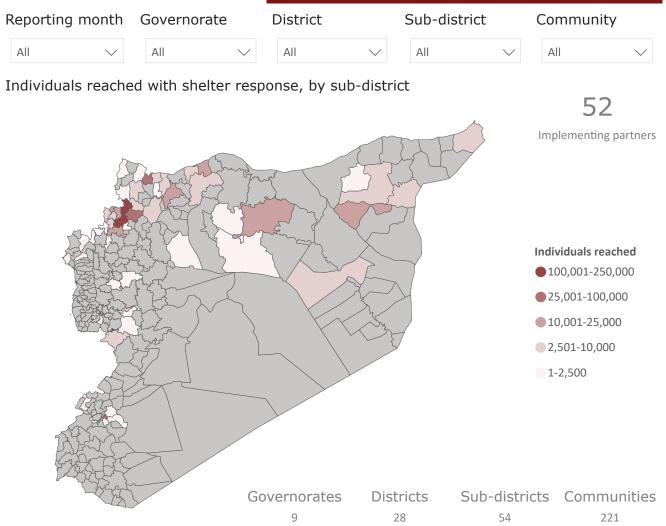
Humanitarian use only

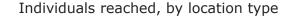


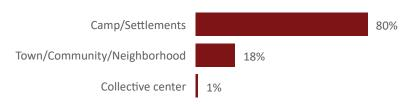
Number of construction workers employed, by shelter activity and month*

Activity	January	February	March	April	May	June	July	August	Total
1.3 Emergency shelter	513	256	3,747	1,159	621	176	411	509	7,392
1.4 Collective centres and transitional shelters	181	214	159	145	5	20	109	138	971
2.1 Sustainably repair/rehabilitate housing	168	237	135	40	115	170	255	125	1,245
Total	862	707	4,041	1,344	741	366	775	772	9,608

^{*}Includes all individuals employed through shelter activities that are not NGO or UN agency staff.









Hygiene kits

Kitchen sets

NFI kits

New arrival kits

10,755

5,100

9,349

18,401 10,418

10,577 24,996

39

2,511

11,353 10,210

2,728

32

8,368

1,815

14,525

56

691

14,277 14,015 15,968

290

111

47,609

246

106,496

79,447

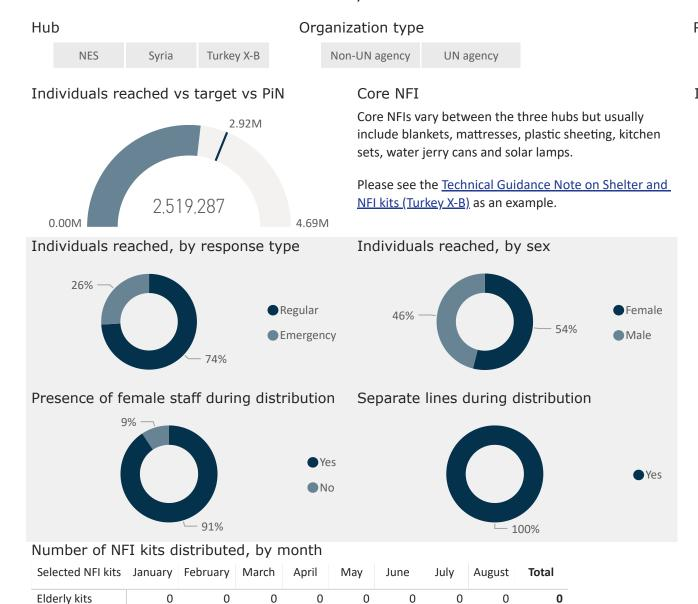
Whole of Syria Shelter and NFI Sectors Responses 2021

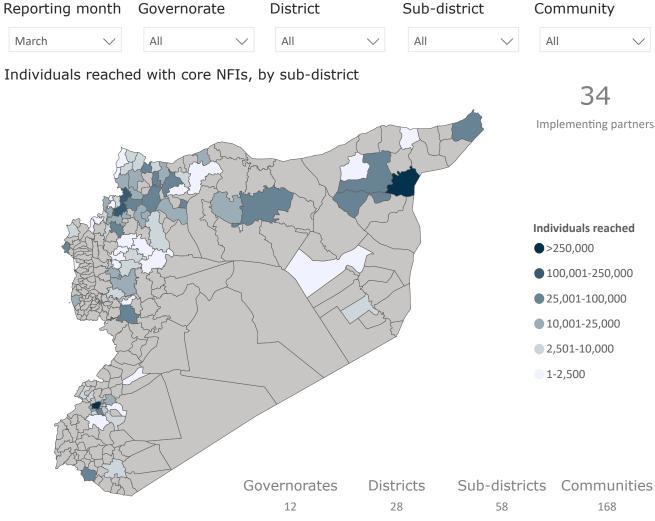
Core NFI Response
As of August 2021

76%

24%

Humanitarian use only





Individuals reached, by location type

Camp/Settlements

Collective center 0%

Town/Community/Neighborhood



Whole of Syria Shelter and NFI Sectors Responses 2021

Winter/Seasonal Response
As of August 2021

tter Humanitarian use only

Hub Organization type

NES Syria Turkey X-B Non-UN agency UN agency

Individuals reached with seasonal response, by sub-district

1,542,831

Winter NFI (Ind)

50,217

Individuals reached, by response type

Winter

Winter

Summer NFI (Ind)

Female

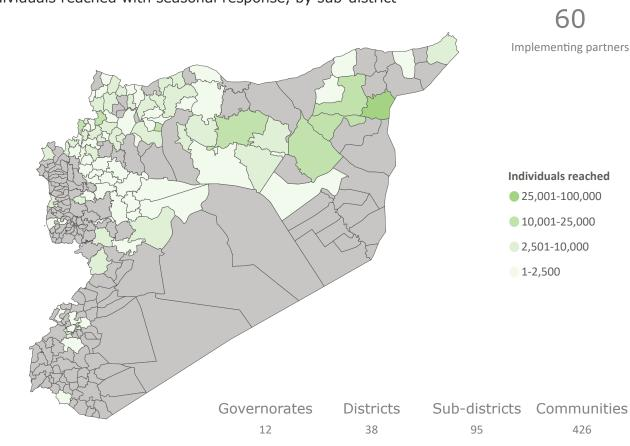
Summer

Presence of female staff during distribution Separate lines during distribution



Number of seasonal NFI kits distributed, by month

Seasonal NFI kits	January	February	March	April	May	June	July	August
Summer kits	0	0	0	0	0	0	3,843	4,941
Winter clothing kits	24,684	62,398	45,849	20,742	990	1	234	1,319
Winter NFI kits	418	479	876	0	0	0	0	0



Individuals reached, by location type

