



SHELTER CLUSTER YEMEN

2021 END OF YEAR REPORT

FOREWORD

In 2021, the Yemeni people continued to show incredible resilience in the face of adversity. The challenges exasperated by seven years of conflict have been immense including: forced displacement, recurrent natural hazards such as floods and cold winters, food insecurity and the constant threat of famine, cholera outbreaks, limited access basic services like education and health care, dwindling livelihood opportunities due to a collapsing economy and of course the global COVID-19 pandemic.

The latest population statistics show that out of a total population of 32 million, 4.3 million people are now internally displaced throughout the country with almost 290,000 people newly displaced and losing their home in the last year alone.

Shelter and the provision of household NFI's is a vital survival mechanism for people who have been directly or indirectly impacted by the on-going conflict and have had their homes destroyed or have had to flee from their neighbourhoods to protect their lives.

This prolonged conflict coupled with socio-economic collapse has had a devastating effect of the shelter / housing sector in Yemen. In 2021, we estimated 7.3 million people required shelter assistance with 3.8 m targeted for support, an investment of \$208 million. During the year the shelter / NFI cluster members managed to deliver shelter assistance to 1.8 million people including IDPs, returnees, and vulnerable host community members. This is a significant achievement considering it represents 47 % of target population reached with only 42% of total funding received.

Unfortunately, according to the shelter cluster data, the vast majority of the IDP population continue to reside in sub-standard shelter conditions. This is worrying as the 2022 HRP indicates an increase in total needs and budget requirement at a time when the Yemen crisis is being pushed further down the list of global emergency response priorities. With a justifiably strong famine rhetoric in the 2022 HRP provision of comprehensive shelter interventions will continue to be compromised.

In 2021, emergency lifesaving shelter/NFI responses were again prioritised due to the protracted nature of the crises and recurrent climate hazard support

ability to rapidly respond to on-going and new contexts was facilitated by pre-positioning of emergency NFI and shelter-kit stocks in key Governates throughout the Country.

The protracted nature of the crises coupled with funding shortages, access constraints, increasing new displacement and housing land & property issues exasperates the sectors' ability to progress to more durable longer-term housing solutions which is what the Country needs. In 2021, only 8 % of Transitional shelter needs were met, 2 % of shelter maintenance and upgrade needs were met and 11 % of house reconstruction needs were met. Going forward with a focus on more durable, sustainable shelter solutions these are trends we are actively trying to reverse.

Shelter assistance provides a safe space where crisis affected families can pause and start rebuilding their lives protected from the elements and with the privacy they are entitled to. Shelters are a first step towards displaced families regaining their dignity and building their self-reliance. Without a roof above their head, there will be no family life and no sharing of emotions with loved ones; no opportunity for children to learn or play; no sense of security for women, girls, elderly or persons with disabilities; no place to store one's belongings; and no healthy place to eat, rest or sleep.

This report provides an overview of 2021 key achievements through a series of maps and infographics disaggregated by types of interventions, targeted populations and per governorate.

Building on these impressive accomplishments, the Shelter Cluster's partners will continue to work with Yemenis directly and in-directly affected by the conflict and natural disaster to deliver emergency and longer-term solutions. The focus going forward will be a scale up on durable approaches with the goal of breaking the cycle of continual emergency response and delivering sustainable solutions in a more environmentally friendly manner. A safe home is the starting place of hope for a peaceful and dignified life for millions of Yemeni, and shelter partners are committed to make it a reality for all.

John Wain National Cluster Coordinator

In 2021, 200 partners mainly national non-governmental organizations, were registered with the cluster, 44 of these were active members reaching 1.8 million beneficiaries with shelter & NFI assistance in 256 districts across 21 Governates.

2021 KEY FIGURES (People Reached)



783K (74%)

people received non-food items



237K (68%)

people received winterization support



258K (68%)

people received emergencey shelter kits



13K (2%)

people assisted with shelter maintenance and upgrades



531K (86%)

people assisted with cash for rental subsidy



100 (1%)

people provided with house rehabilitation support



14K (8%)

people received transitional shelter



2K (11%)

people provided with house reconstruction support

Funds



USD 87 million received

Represent 42% out of USD 208 million requested in the HRP 2021

Note: Percentages reflect people reached / people targeted in the HRP 2021.



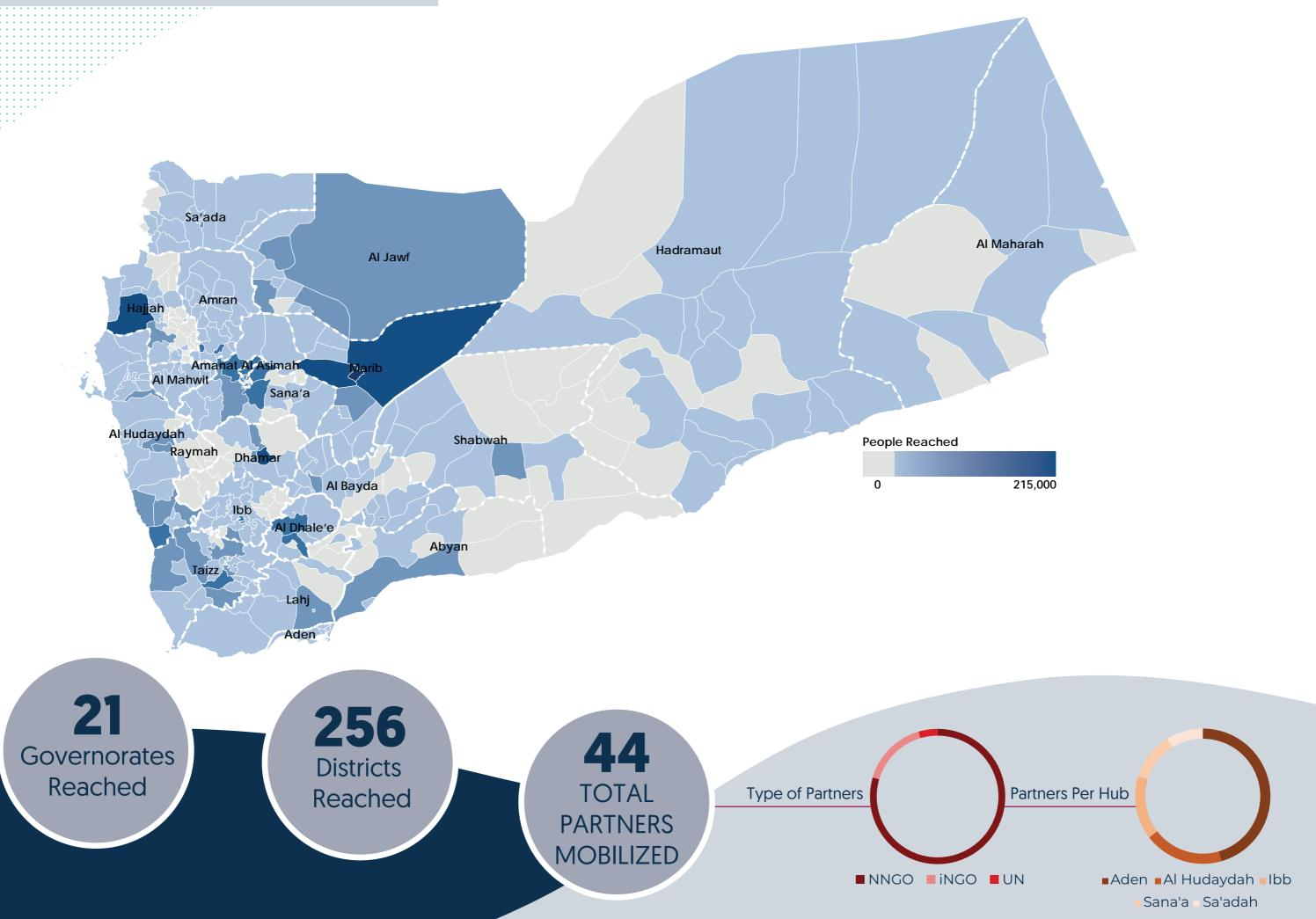
People Reached

Gaps

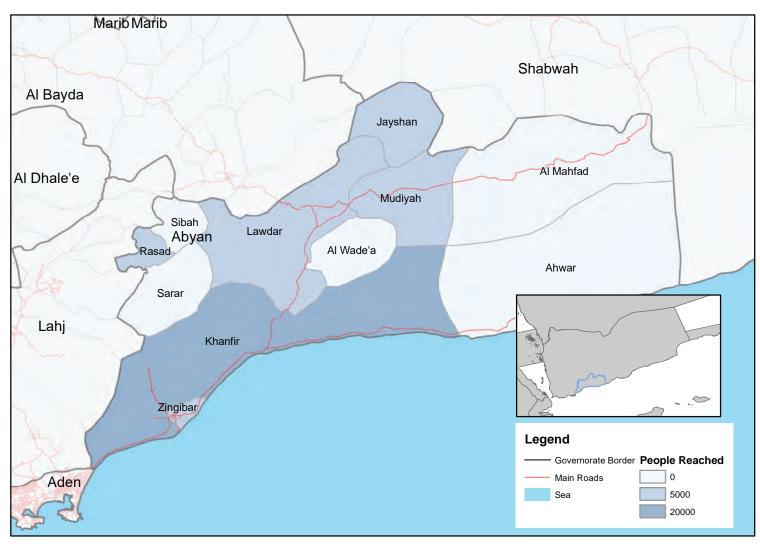


1.8 Million
People Assisted

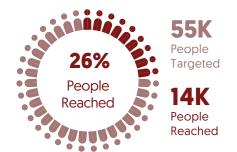
RESPONSE COVERAGE



Abyan Governorate



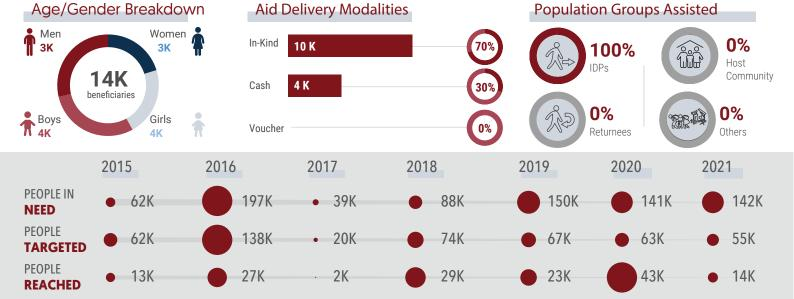




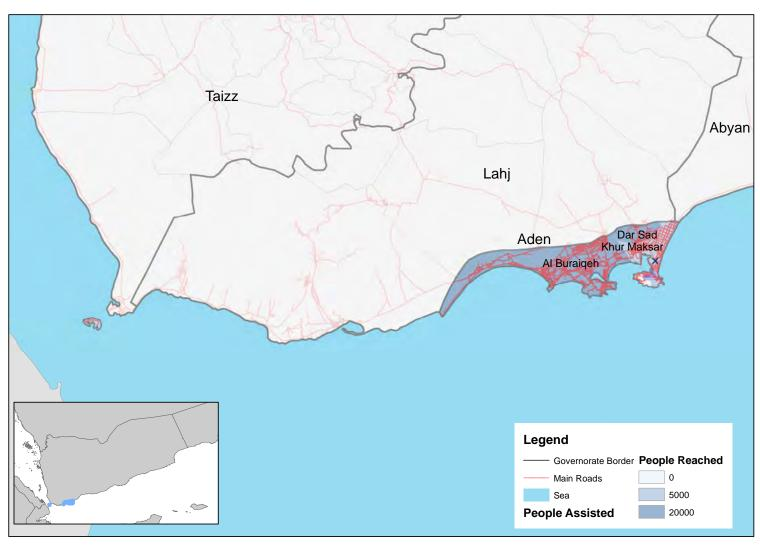




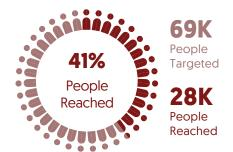




Aden Governorate

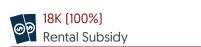


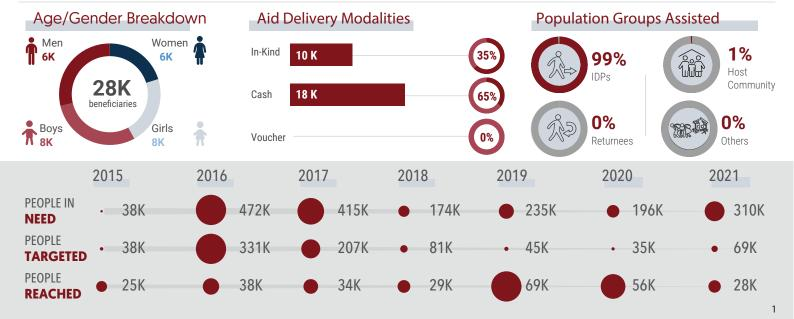




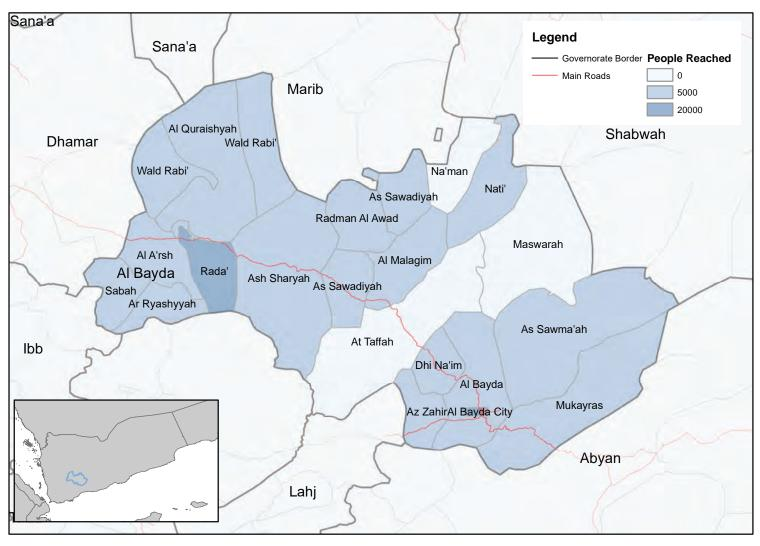


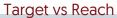


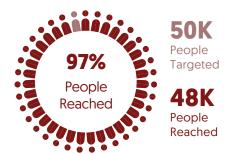




Al Bayda Governorate





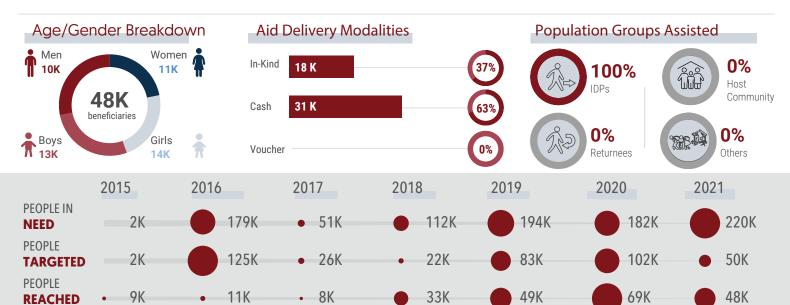




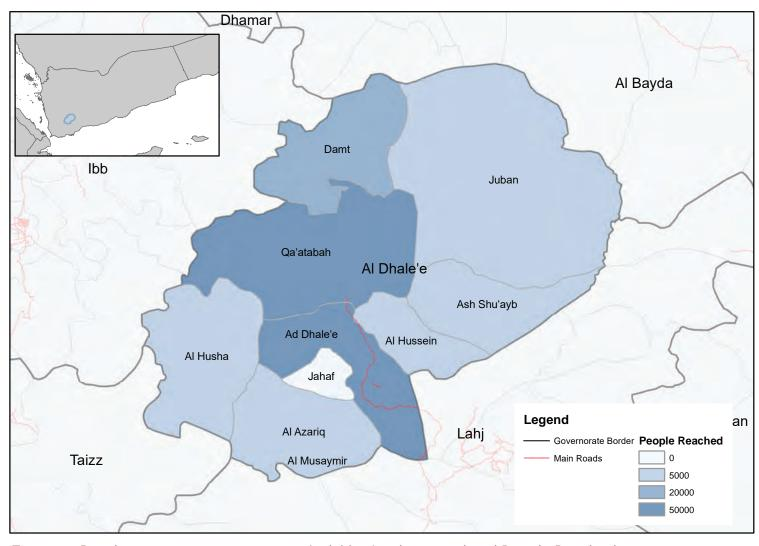








Al Dhale'e Governorate





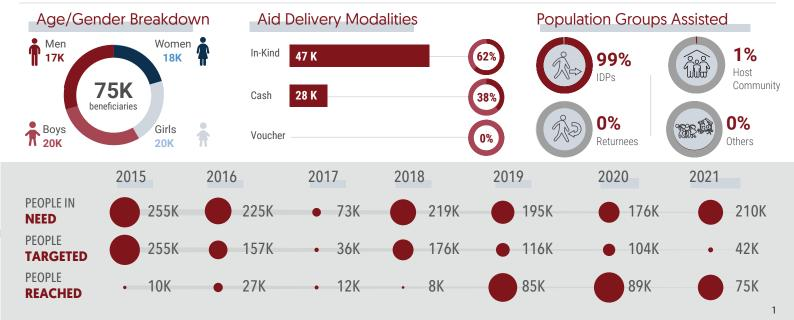




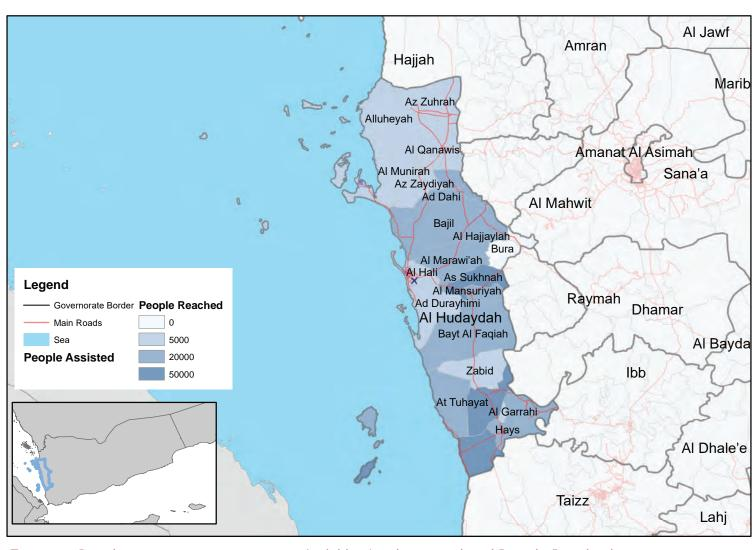


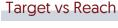


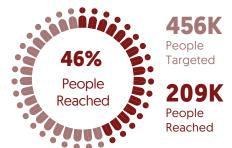




Al Hudaydah Governorate







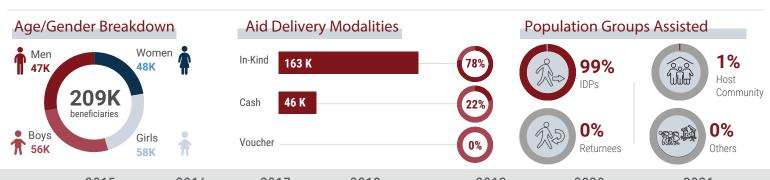






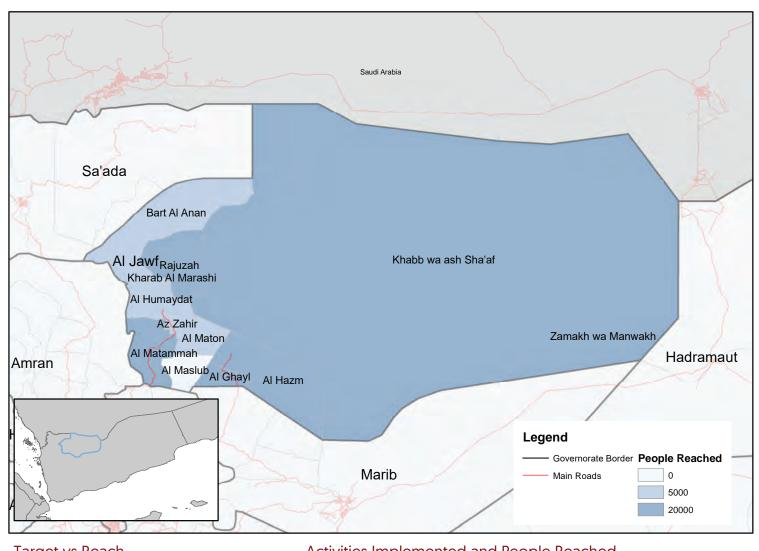





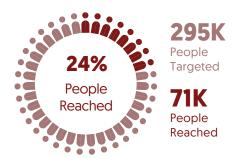


	2015	2016	2017	2018	2019	2020	2021	
PEOPLE IN NEED	• 57K	· 49K	• 152K	549 K	518K	457 K	858K	
PEOPLE TARGETED	• 57K	· 34K	• 76K	• 125K	• 55K	• 86K	456K	
PEOPLE REACHED	∙ 25K	• 54K	• 61K	259K	365K	294K	209K	

Al Jawf Governorate

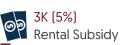


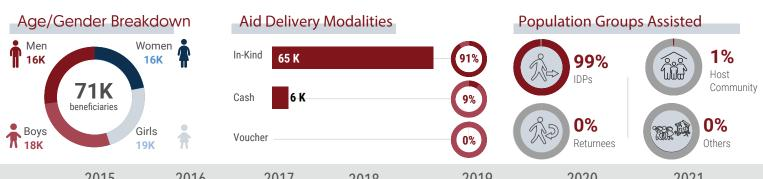


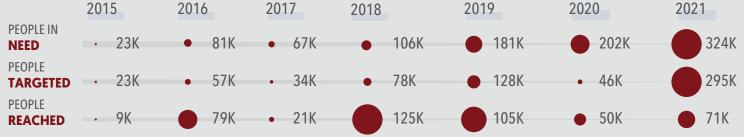




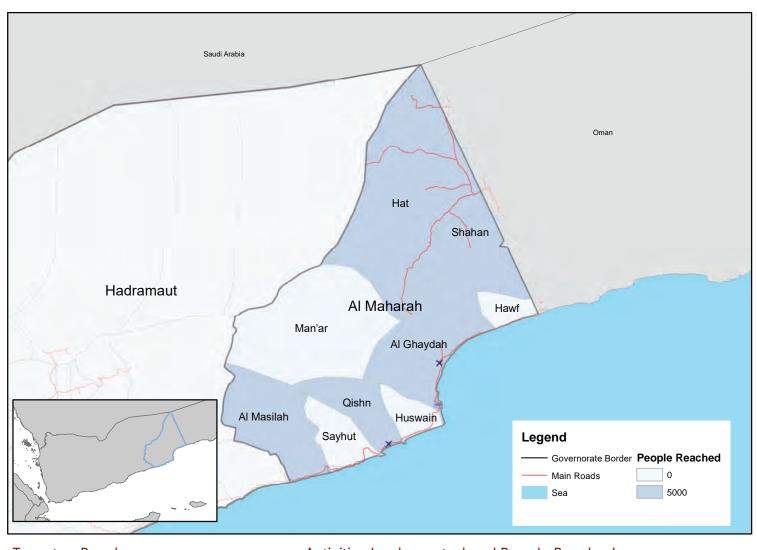


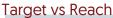






Al Mahrah Governorate



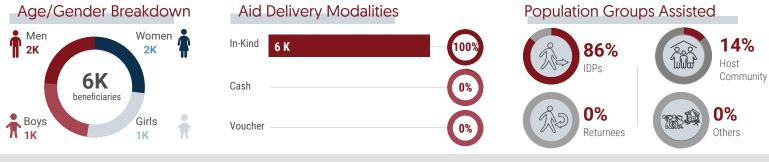






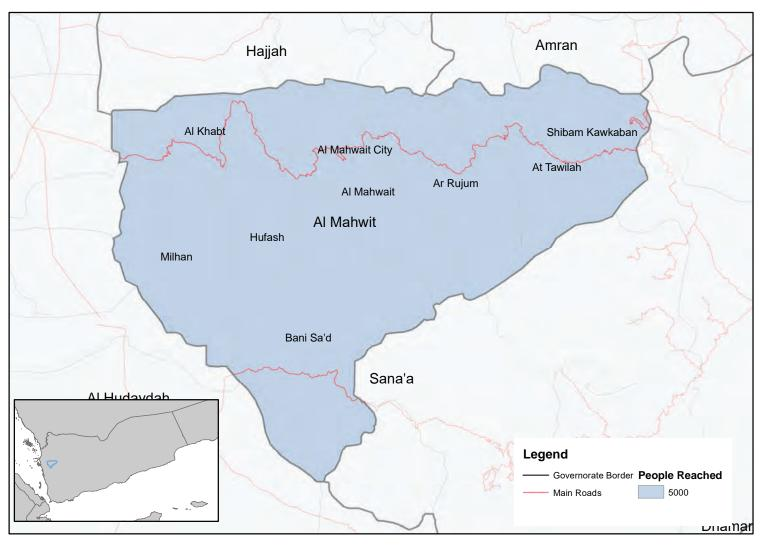


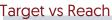




2015	2016	2017	2018	2019	2020	2021
PEOPLE IN NEED 0.1	K 0.1K	• 9K	45K	35K	29 K	37K
TARGETED 0.1	K 0.1K	• 5K	37K	• 10K	• 8K	· 2K
PEOPLE REACHED	• 6K	• 2K	20K	1 0K	• 7K	• 6K

Al Mahwit Governorate



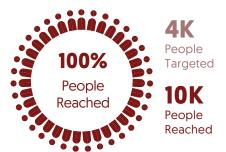


PEOPLE

PEOPLE

REACHED

TARGETED •



35K

2K

24K

7K

Activities Implemented and People Reached

109K

8K

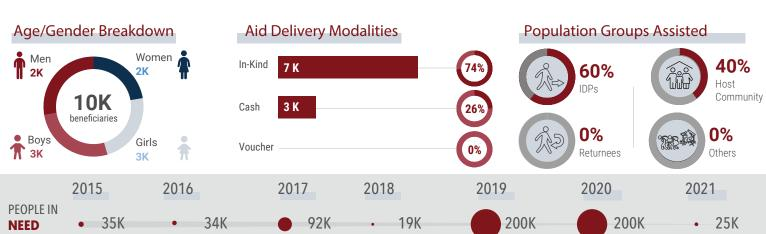




100K

5K





3K

6K

46K

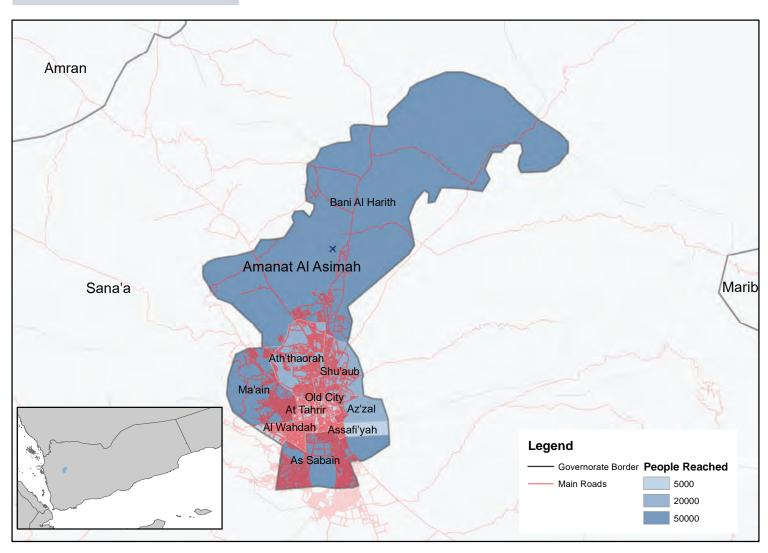
0

1

4K

10K

Amanat Al Asimah Governorate



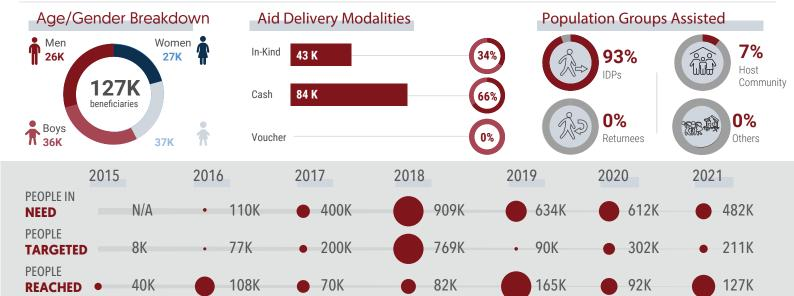




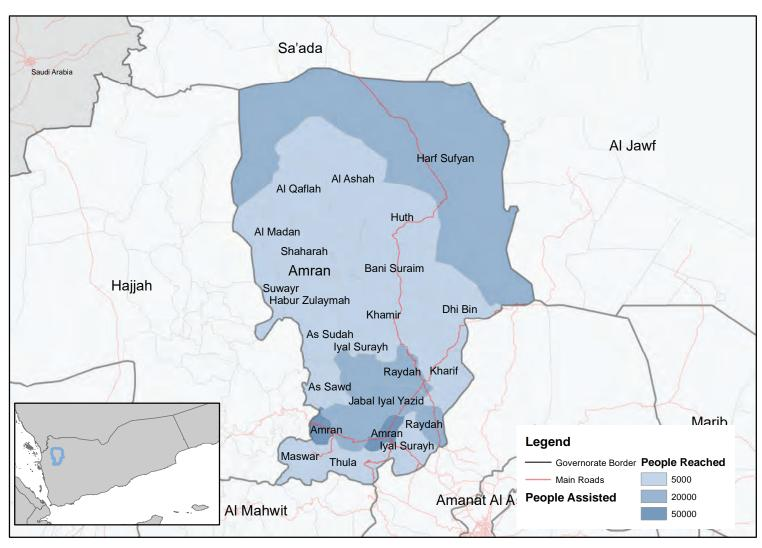


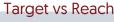


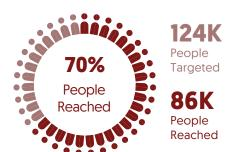




Amran Governorate







Activities Implemented and People Reached

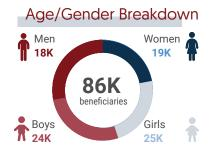


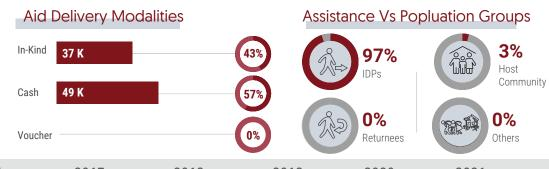


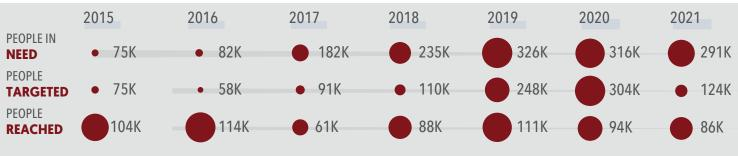


7K (75%) Emergencey Shelter

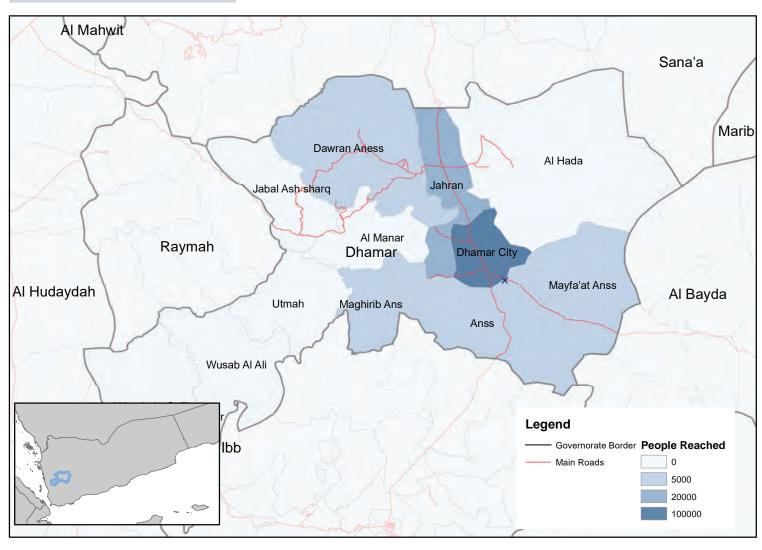




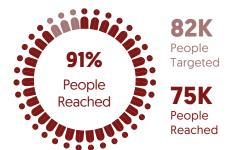




Dhamar Governorate







Age/Gender Breakdown

Activities Implemented and People Reached

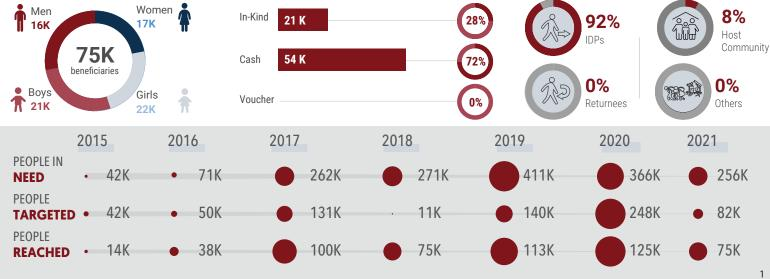






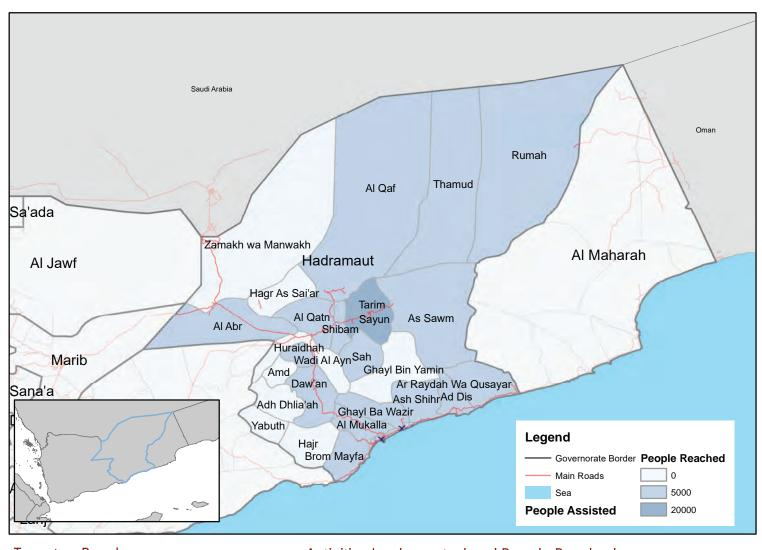


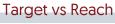
Population Groups Assisted



Aid Delivery Modalities

Hadramaut Governorate





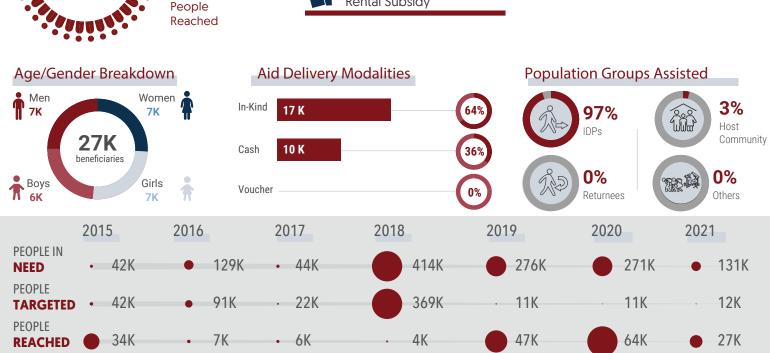


Activities Implemented and People Reached



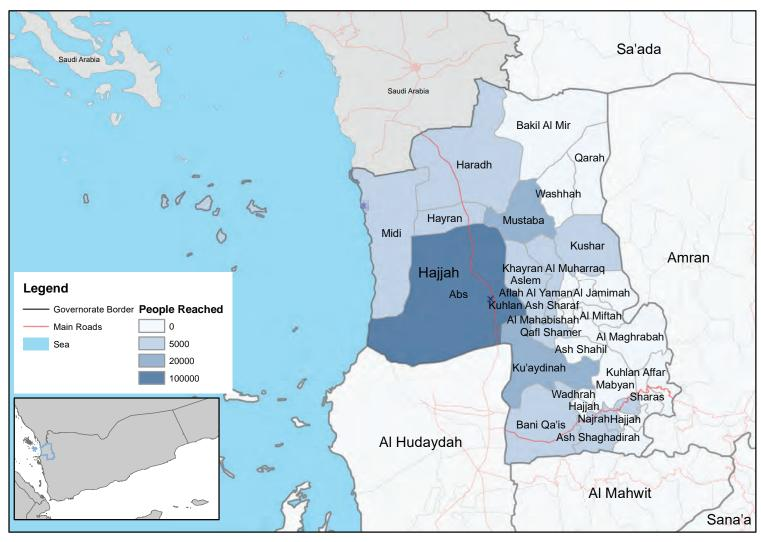






1

Hajjah Governorate

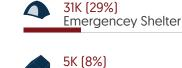


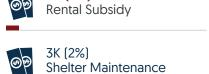




Activities Implemented and People Reached

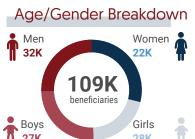








Transitional Shelter

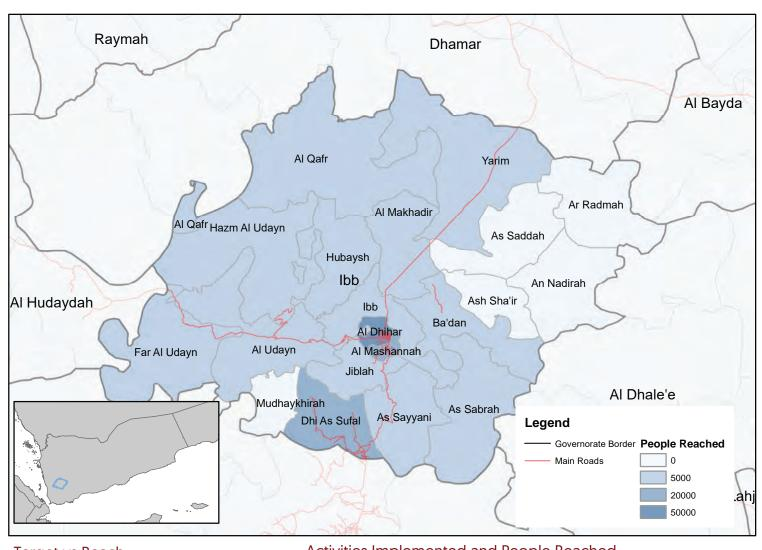




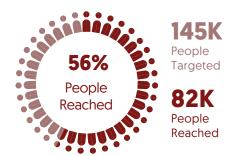


N 2/K	28K	// Vousile	••		Returnees						
	2015	2016	2017	2018	2019	2020	2021				
PEOPLE IN NEED	• 299K	• 337K	7 61K	539K	670 K	838K	1 M				
PEOPLE TARGETED	• 299K	• 236K	● 381K	• 287K	626 K	• 277K	919K				
PEOPLE REACHED	143 K	● 152K	• 68K	● 127K	293K	221K	● 109K				
							1				

Ibb Governorate





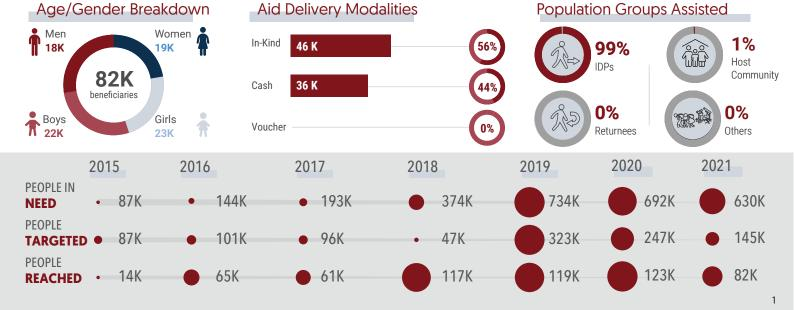




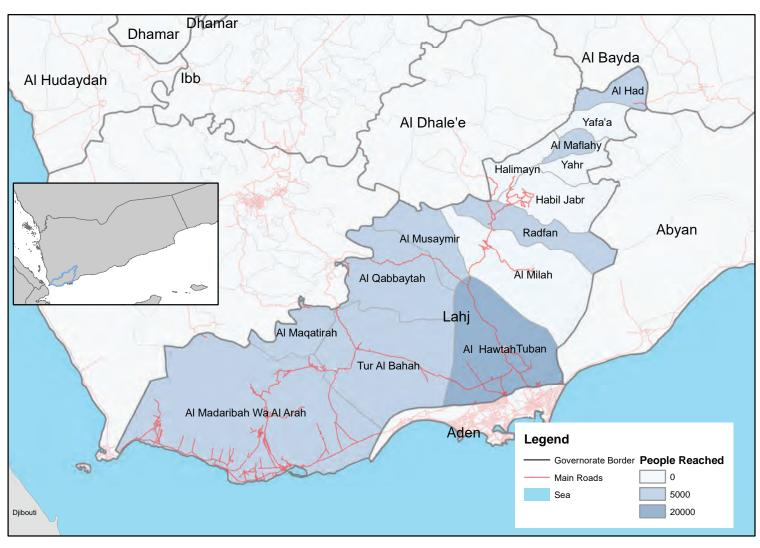




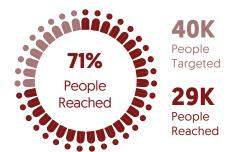




Lahj Governorate





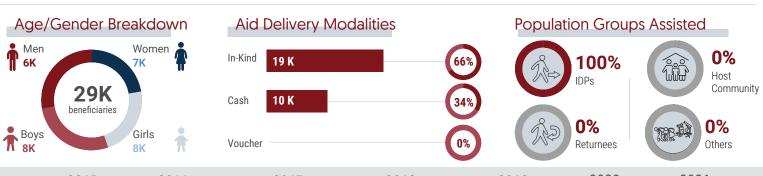


Activities Implemented and People Reached



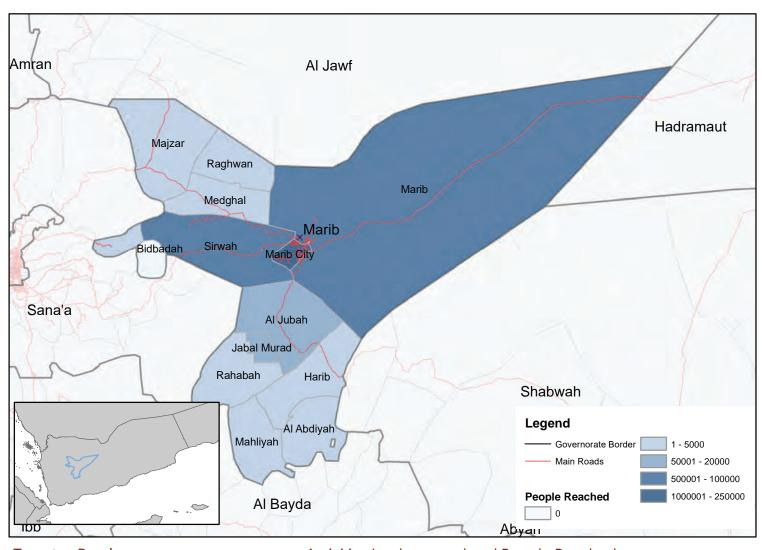
Transitional Shelter







Marib Governorate







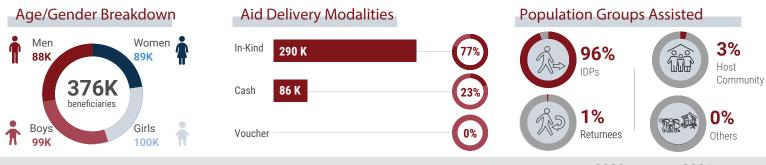






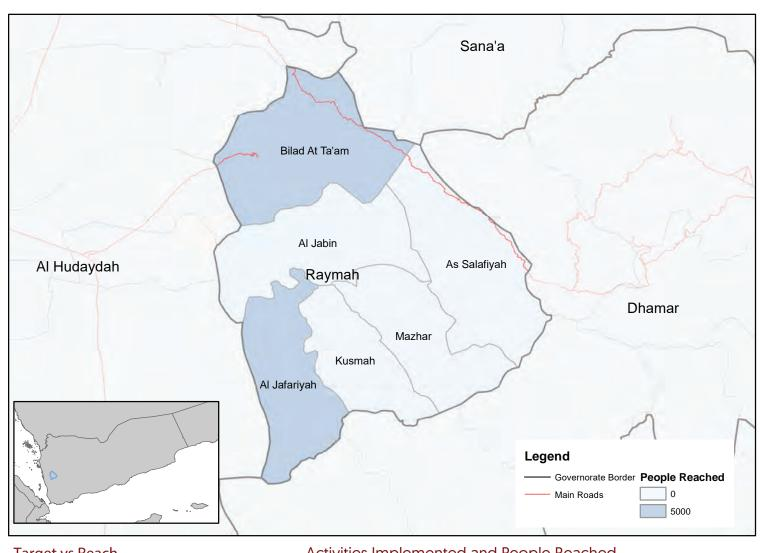




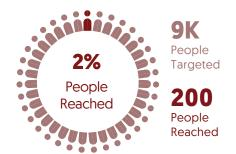


		201	5	2016		201	7	2018		201	9	2020)	2021		
	EOPLE IN		10K	•	61K	•	83K	•	83K	•	134K		666K	•	302K	
	EOPLE Argete e	.	10K	•	43K	•	42K	•	52K	•	69K		216K		182K	
	EOPLE EACHED		0.2K	•	61K		7K	•	59K	•	32K	Ŏ	424K		376K	
																1

Raymah Governorate

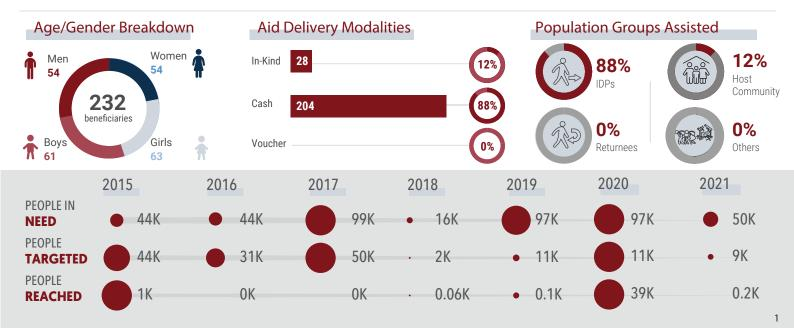




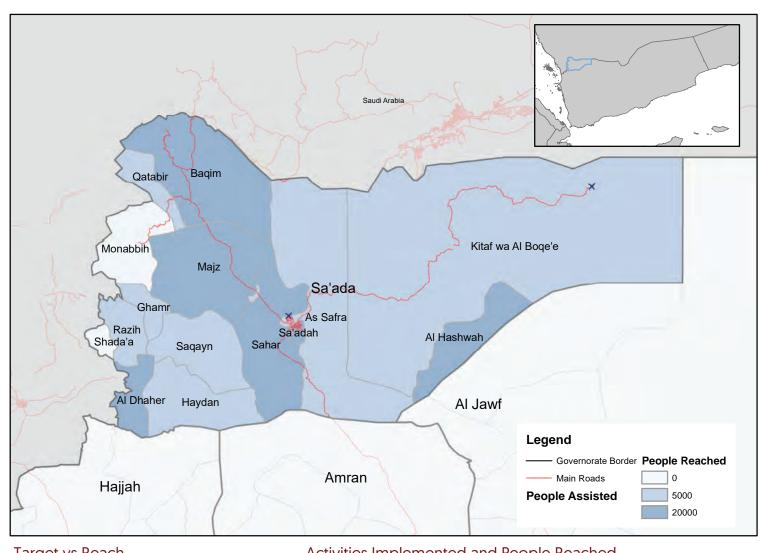




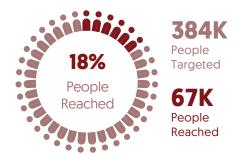




Sa'adah Governorate





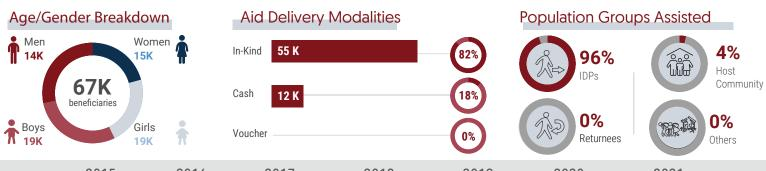






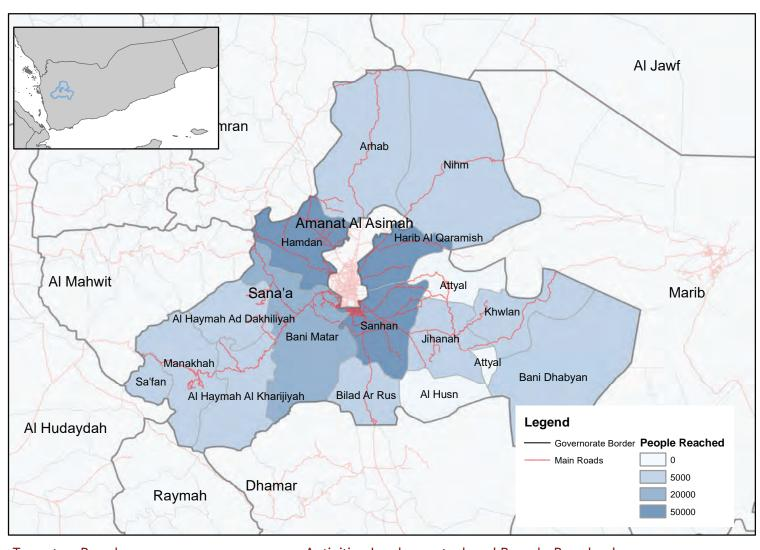




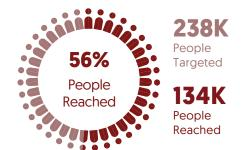




Sana'a Governorate







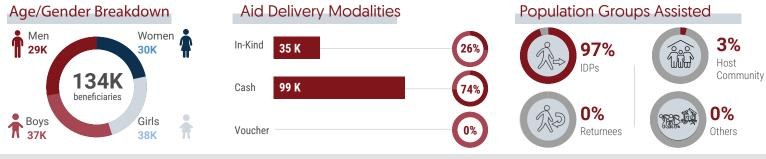


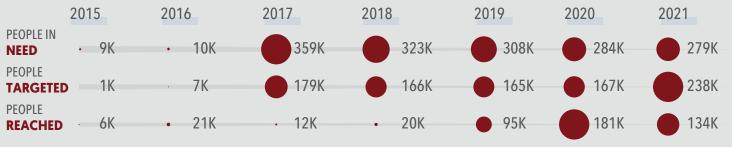




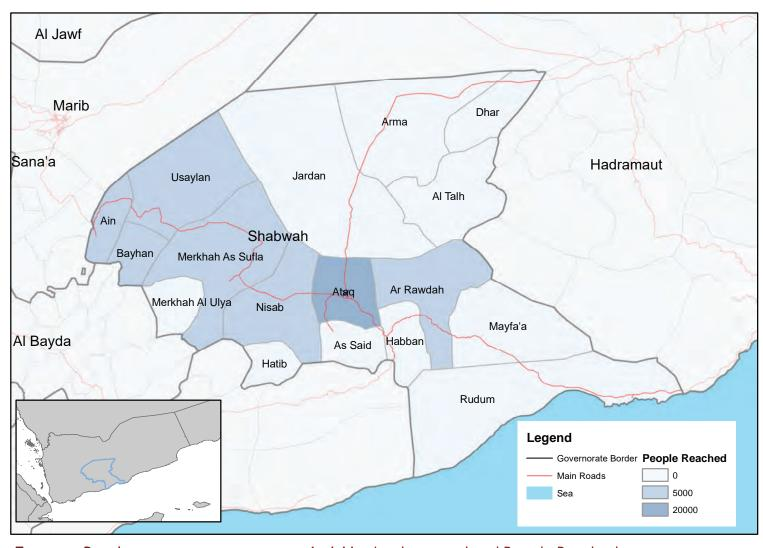




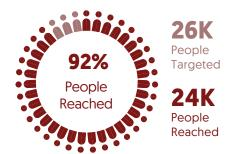




Shabwah Governorate



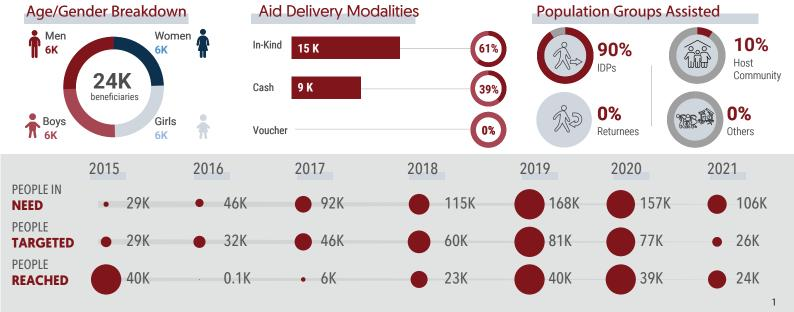




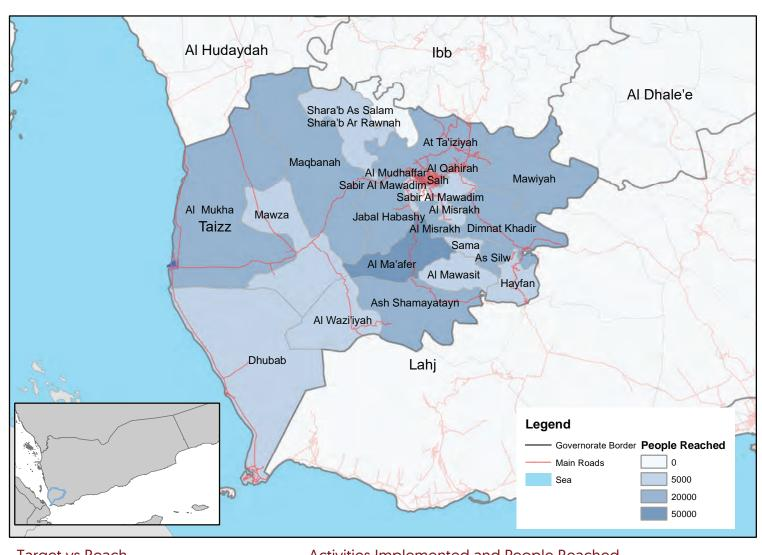


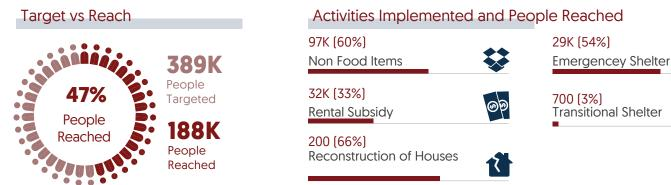


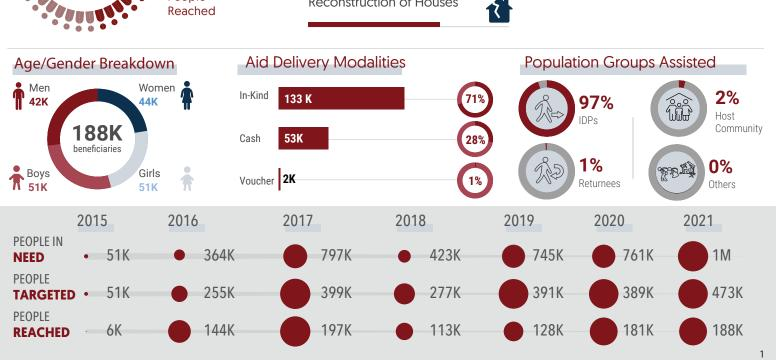




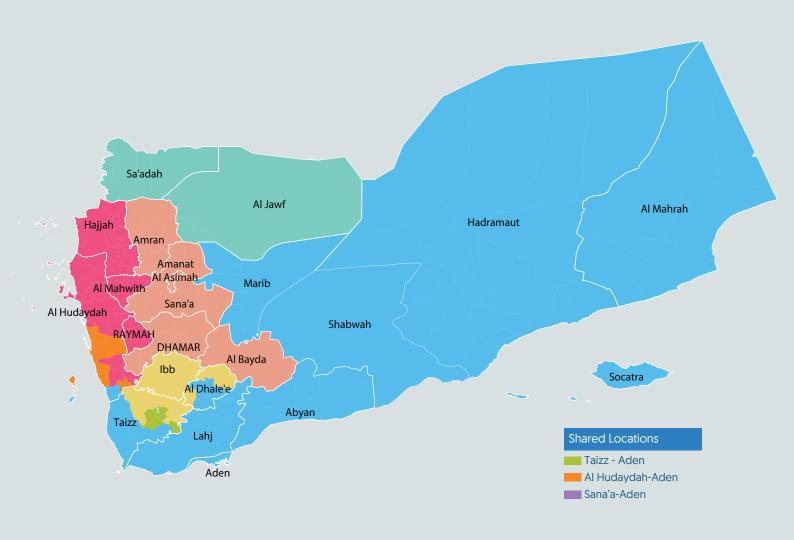
Taizz Governorate











National Cluster Coordination Team

John Wain (UNHCR)
National Cluster Coordinator

Mobile: +967712225166

Email: coord.yemen@sheltercluster.org

Monir AlSobari (UNHCR)

Deputy National Cluster Coordinator

Mobile: +967712225045

Email: depcoord.yemen@sheltercluster.org

Ali Al-Eryani (UNHCR) Information Manager

Mobile: +967712225122

Email: im.yemen@sheltercluster.org

Sub-National Cluster Coordination Team



- \oplus sheltercluster.org/yemen
- shelterclustye

