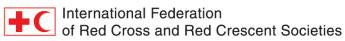


Shelter

Cyclone Mahasen Early Recovery Operation 2013





Shelter : Agenda

✓ what was **Shelter Activities**

✓ **Process** followed during implementation

- ✓ Progress **Tracking**
- ✓ Key **Positive approach** you want to highlight
- ✓ Key challenges





Shelter : Plan of Action

Phase	Outcome	Output
Emergency	The emergency shelter needs for 4,000 affected families are provided within one month in the districts of Patuakhali, Bhola and Barguna.	The target families received emergency shelter materials (Two tarpaulins per family) to meet their immediate shelter needs.
Early Recovery	2,000 affected families in the districts of Patuakhali and Barguna have safer shelter solutions through the provision of locally appropriate shelter as suggested by the Shelter Cluster in Bangladesh within nine months	The target families whose houses were partially damaged by the tropical cyclone Mahasen have rebuilt (BDT 20,000 each family in one installments).

Reference: Emergency Plan of Action



Shelter : Back ground of PoA

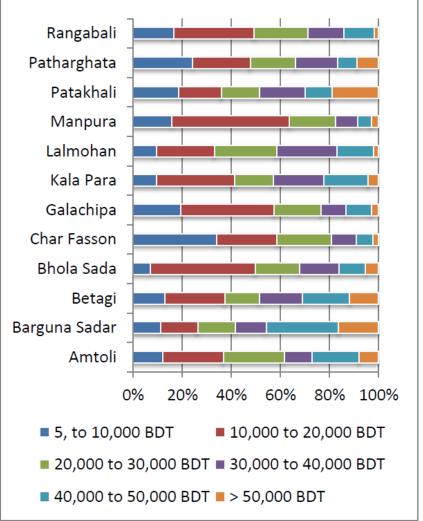
Joint Need Assessment

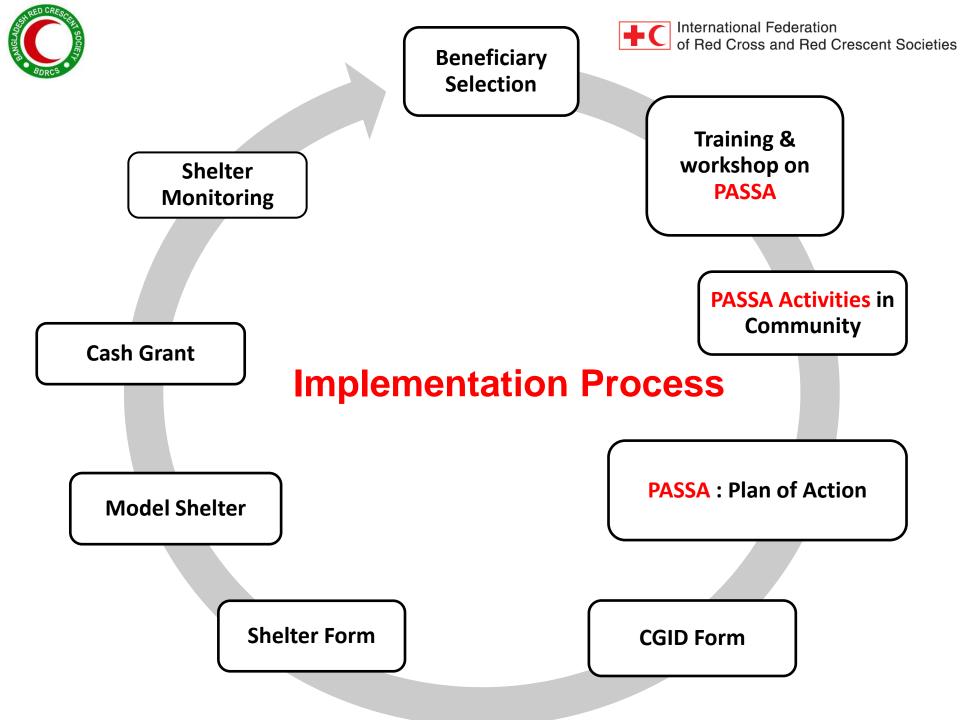
- ✓ 45 % shelter affected HH can repair their shelter with 20,000 BDT.
- ✓ 49 % HH responded that they will provide labour.
- ✓ 42 % HH responded that they can provide salvage materials

GoB and **Shelter Cluster**

Bangladesh **recommended** 20,000 BDT for repairing of affected household.

Figure 10: Estimated Cost of Shelter Repairs

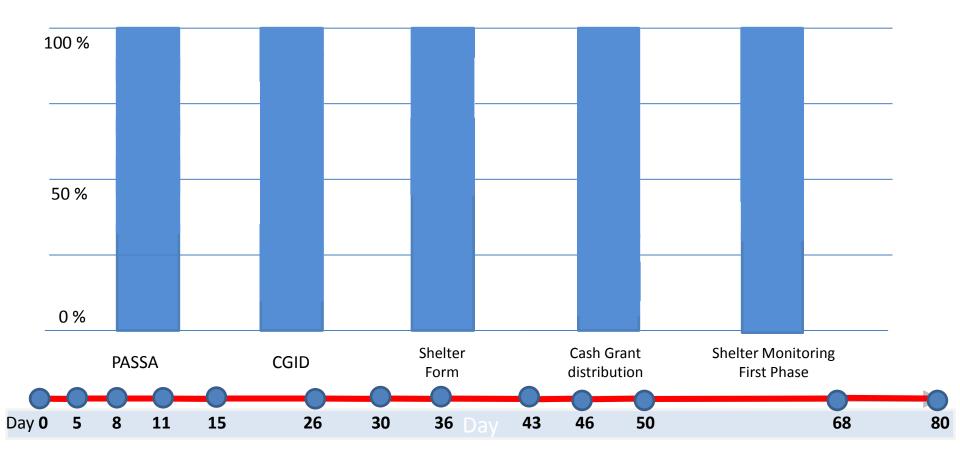




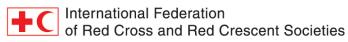




Shelter : Progress Tracking







Shelter : PASSA

Participatory Approach for Safe Shelter (PASSA)

No of PASSA unit Volunteer: 25


No of PASSA community Group : 8

No of PASSA Community Group member :

30 person in Each group

Steps Conducted in each Community:

- ✓ Community Mapping
- ✓ Safe and Unsafe Shelter
- ✓ Option for Solutions
- ✓ Planning for change
- ✓ Problem Box
- ✓ Monitoring



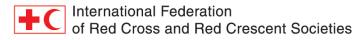





Shelter : PASSA Activity



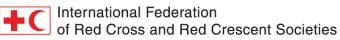




Shelter : PASSA Activity







Shelter : Model Shelter



No of Model Shelter:

8

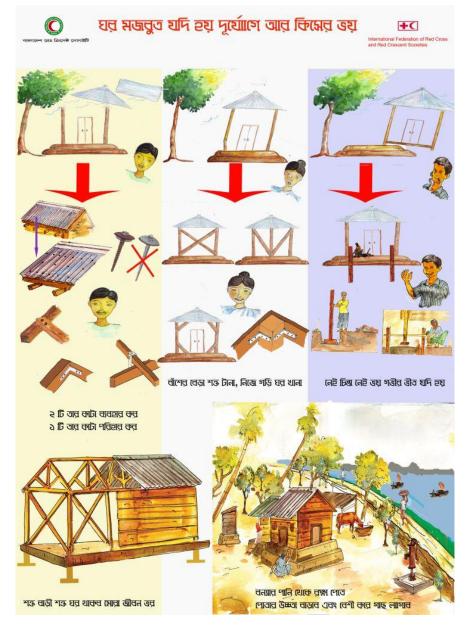
Demonstration By PASSA Community Leader

Design and Specification
Local Best
Practices

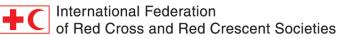




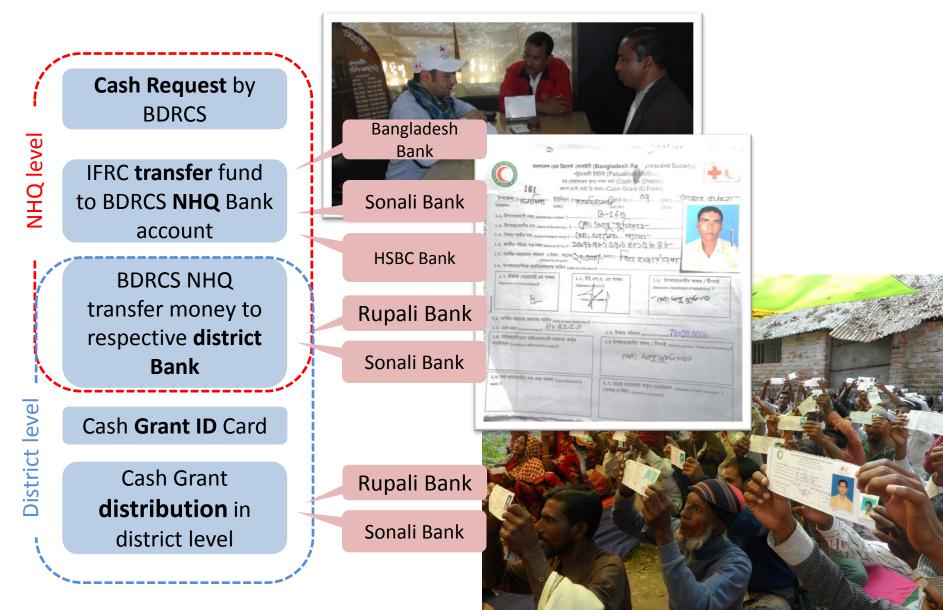
Shelter : Poster



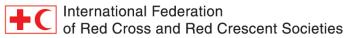




Shelter : Cash Grant Process







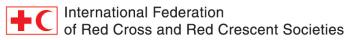
Shelter : On going Construction



Photo A: Shelter construction is going on in Galachipa, **Patuakhal**i District

Photo B:Shelter construction is going on in Sadar upazila, **Barguna** District





Shelter : Activities









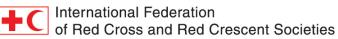




Shelter : Key positive approach

- ✓ PASSA tools was used to raise the awareness.
- Model shelter help beneficiaries to construct houses with best practices in their respective community.
- ✓ Poster on safe shelter (Local best practice)
- Cash grant support in house repairing season (dry/winter).
- More than 85 % HH of shelter beneficiaries have improved and repair their own house.
- Beneficiary highly motivated and realized to make their house safe, as a result they contribute addition resources to make their shelter safer.





Shelter : Key challenges

- ✓ Shelter repairing work delayed due to Shortage of Carpenters in all communities.
- ✓ Lack of Shelter repairing toolkits. We realized some community beneficiaries can repair their own shelter but they did not have toolkits.
- ✓ In some case delay for repairing as beneficiaries have to open all the structure frame.
- ✓ **Political unrest** situation delay the progress.
- ✓ Money transfer through Bank: Insufficient liquid money in local branch.





Thanks